



Article Determining the Effectiveness of Street Cleaning with the Use of Decision Analysis and Research on the Reduction in Chloride in Waste

Anna Gronba-Chyła ^{1,}*¹, Agnieszka Generowicz ², Paweł Kwaśnicki ^{1,3}, Dawid Cycoń ³, Justyna Kwaśny ², Katarzyna Grąz ¹, Krzysztof Gaska ⁴ and Józef Ciuła ⁵

- ¹ Faculty of Natural Sciences and Health, John Paul II Catholic University of Lublin, ul. Konstantynów 1 H, 20-708 Lublin, Poland; pawel.kwasnicki@kul.pl (P.K.); katarzyna.graz@kul.pl (K.G.)
- ² Department of Environmental Technologies, Cracow University of Technology, ul. Warszawska 24, 31-155 Cracow, Poland; agenerowicz@pk.edu.pl (A.G.); kwasny.justyna@gmail.com (J.K.)
- ³ Research & Development Centre for Photovoltaics, ML System S.A., Zaczernie 190G, 36-062 Zaczernie, Poland; pawel.kwasnicki@mlsystem.pl
- ⁴ Department of Water and Wastewater Engineering, Silesian University of Technology, ul. Konarskiego 18, 44-100 Gliwice, Poland; krzysztof.gaska@polsl.pl
- ⁵ Institute of Engineering, State University of Applied Sciences in Nowy Sącz, ul. Zamenhofa 1A, 33-300 Nowy Sącz, Poland; jciula@pwsz-ns.edu.pl
- * Correspondence: amgronba@kul.pl

Abstract: Waste from street cleaning is usually of a fine fraction below 10 mm and varies greatly in both quantity and composition. It may be composed of chlorides, especially for that resulting during winter due to the use of street de-icing agents. Chlorides can cause the salinization of surface water and groundwater, and the salinization of soils, which in turn lead to the deterioration of water purity and a decrease in biodiversity of aquatic organisms, changes in microbiological structure, and increases in toxicity of metals. Therefore, it is very important to determine the level of salinity in stored waste and its impact on the environment. The present study was conducted in a city of about 55,000 inhabitants. The highest chloride concentrations were observed after winter in waste from street and sidewalk cleaning around the sewer gullies, amounting to 1468 mg/dm³. The lowest chloride concentration in this waste occurred in summer and amounted to 35 mg/dm³. The multicriteria analysis indicated that the most beneficial form of street cleaning and, thus, of reductions in chloride concentration in the waste from street cleaning, would be sweeping and daily washing. The objective of this research was to determine the amount of chlorides in sweepings on an annual basis in order to determine the potential risks associated with their impact on select aspects of the environment and to evaluate the frequency of necessary cleaning for city streets, considering the effects. The methodology used was a multi-criteria evaluation, which as a decision analysis, allowed us to determine the frequency of cleaning and washing of streets, in such a way that an ecological effect is achieved with simultaneous economic efficiency.

Keywords: street pollution; street cleaning; waste; chloride content; decision analysis; multi-criteria analysis

1. Introduction

According to the World Bank's report on the future of solid waste management, the world generates about 2.01 billion tons of solid waste annually and 33% (663 million tons) is not managed in an environmentally safe manner. According to research by the International Solid Waste Association (ISWA), 70% of municipal waste worldwide becomes landfill without treatment. By 2050, the amount of waste in the world will increase by 70%, reaching 3.40 billion tons of solid waste generated annually.

Waste management should be carried out according to the following hierarchy: prevention at the source, preparation for reuse, recycling and reuse of usable materials, other



Citation: Gronba-Chyła, A.; Generowicz, A.; Kwaśnicki, P.; Cycoń, D.; Kwaśny, J.; Grąz, K.; Gaska, K.; Ciuła, J. Determining the Effectiveness of Street Cleaning with the Use of Decision Analysis and Research on the Reduction in Chloride in Waste. *Energies* **2022**, *15*, 3538. https://doi.org/10.3390/ en15103538

Academic Editor: Andrea De Pascale

Received: 24 March 2022 Accepted: 10 May 2022 Published: 12 May 2022

Publisher's Note: MDPI stays neutral with regard to jurisdictional claims in published maps and institutional affiliations.



Copyright: © 2022 by the authors. Licensee MDPI, Basel, Switzerland. This article is an open access article distributed under the terms and conditions of the Creative Commons Attribution (CC BY) license (https:// creativecommons.org/licenses/by/ 4.0/). recovery methods including incineration, and final disposal of treatment residues. There is a wide variety of waste streams in large metropolitan areas, and this diversity creates the need for mass reduction and the need to dispose of all streams, regardless of their nature. Building and managing comprehensive systems would allow for a solution for waste management to be found, and by managing them, emissions to the environment can be reduced while recovering the raw material fraction and following the "polluter pays" principle. The basis for the creation of an objective function in the research on the optimization of regional waste management is the economic efficiency index for a complex system, which is extremely important because of the necessity to establish fees for waste management in accordance with the "polluter pays" principle. It is also important to reconcile the ecological and economic balance in such a way that the activities carried out balance both issues.

2. Chlorides and Their Impact on the Environment

One of the municipal waste streams is street sweepings generated during street cleaning and washing processes. What is interesting is both their quantity as well as their composition and variability in characteristics over the course of the year, which have a significant impact on the quality of the natural environment as they may affect the quality of the soil, water, and municipal infrastructure (roads, sidewalks, sewers, cars, etc.). According to the European Waste Catalogue [1], street cleaning waste, classified as "20 03 03-street-cleaning residues", is treated as one of the municipal waste streams that should be collected and disposed of in a comprehensive system. This waste may constitute 10-15% of the mass of municipal waste. However, the amount of suspended solids washed out during street cleaning and washing processes, which also has a significant impact on the quantity and quality of waste, has not been taken into account in previous studies. According to research [2,3], the amount of suspended solids represents 7–75% of the solid waste in relation to the amount of sweepings collected on particular days, only during sweeping. In general, the most commonly studied phenomenon reported in the literature is the impact of street cleaning on air quality and secondary emissions. They do not present conclusive results. Some studies conducted in this regard have registered an increase in PM10 (Particulate matter) levels [4,5] and an increase in the proportion of mineral components in particulate matter especially in the PM10 fraction [6]. On the other hand, it has been proven that only street sweeping may have periodical adverse effects on the removal of pollutants from the air; Vaze and Chiew [7] found that there were more fine dust particles in the air after street sweeping compared with before sweeping. In addition to studying street cleaning by sweeping alone, street washing and its effects on ambient air quality have also been studied. Some studies have shown that the effectiveness of street washing (without sweeping) is more related to the wetting effect than to the effective removal of particulate matter. On paved roads, the effect of street washing on air quality has been studied in Germany and Scandinavian countries [4,5,7]. The results showed that the effectiveness depends strongly on the local situation (location, meteorology, and road quality). Results presenting the effectiveness of street sweeping and washing are also presented in Reference [8], where the concentration of suspended particulate matter was controlled. References [9,10] describe the evaluation of the effectiveness of mechanical sweeping and street washing with water to reduce PM10 concentrations in ambient air. A significant number of publications describe the negative effects of the composition of sweepings deposited on city streets and in urban areas on the environment of these areas. Reference [11] analyzed dust collected from streets and soil from cities with high, medium, and low population densities and in a non-urbanized area. That study concluded that high population density increases the salinity of sweepings and soil but has no effect on the concentration of metals in soil. Reference [12] presented the results of a study on the identification of contaminants found in street dust from London (UK), New York (USA), Halifax (Canada), Christchurch (New Zealand), and Kingston (Jamaica). The pollutants identified were divided into two groups: of soil origin and from other sources, including tire wear, car emissions, and salt use. That

study showed that the concentrations of most elements increase with a decrease in dust particle size. The salinity of the sweepings consequently increases the salinity of wastewater, either from street cleaning or runoff during precipitation, and the increased chloride content interferes with the dephosphatation and deflocculation process [13]. Due to a lack of management technology, this waste is deposited in landfills [14–17], consequently causing salinization of the landfill leachate [18,19]. De-icing agents are common road-safety maintenance materials during winter. According to the Polish law [20], the following can be used to maintain roads in winter: NaCl, CaCl₂, and MgCl₂. In addition, sand is used for road maintenance during winter in Poland to improve grip. On average, more than 500 thousand tons of sodium chloride is applied to roads in Poland [21]. For comparison, a country such as Sweden, where snowfalls are significantly higher, does not exceed the consumption of road salt above the level of 300 thousand tons per year. In the United States, on the other hand, 20 million tons of road salt is used annually. As the snow and ice melt, the salt is washed away and, together with precipitation or street cleaning water, it ends up in the ground, groundwater and surface water, polluting them. The greatest chloride leaching occurs during storms and downpours. It affects entire ecosystems. A heavy influx of chloride ions disrupts the ability of freshwater organisms to regulate fluid flow [22]. Changes in the salinity of a pond or lake can also affect the way water mixes with the change of seasons, leading to the formation of salt pockets near the bottom and biological dead zones. Increased salinity in water bodies can lead to decreased biodiversity of aquatic organisms, changes in microbial structure, and increased metal toxicity [23]. Increased chloride concentrations also contribute to groundwater salinity [24]. According to the Polish law, concentrations in groundwater for quality class I waters must not exceed 60 mg/dm^3 , those for class II must not exceed 150 mg/dm³, and those for class III must not exceed 250 mg/dm³ [25]. For surface water, the chlorides concentration for class I must not exceed 5 mg/dm³, while those for class II must not exceed 8.2 mg/dm^3 , and there are no standards for other classes [26]. When road salt runs off the road, it can destroy soil, trees, and vegetation or limit their growth [27] up to 100 m from where the salt is spread. In addition, it corrodes sewage infrastructure and erodes road surfaces [28]. Roadside roads can also turn into artificial licks, attractive to animals such as deer and elk, increasing the risk of accidents [29–31].

In this article, an assessment of the chloride removal strategy from the environment in washing and cleaning processes is made based on a decision analysis (multi-criteria). Multi-criteria decision models have been used since the 1980s as an environmental impact assessment tool in environmental engineering [32–46]. The objective of the research presented was to determine the amount of chlorides in the sweepings on an annual basis in order to determine the potential risks associated with their impact on select aspects of the environment and to evaluate the frequency of cleaning urban streets, taking into account environmental and economic effects.

The methodology used is a multi-criteria evaluation, which as a decision analysis, allows use to determine the frequency of cleaning and washing of streets, in such a way as that an ecological effect is achieved with simultaneous economic efficiency.

3. Proposed Research Methodology

The scientific objective of the proposed methodology was to use a multi-criteria assessment to assess the degree of street pollution and to determine the optimal solution from the perspective of economic and ecological aspects.

The utilitarian/practical goal was to create a decision-making tool for waste management processes, taking into account environmental issues.

In the proposed research approach, a research methodology that allows us to determine the amount of chlorides in street cleaning waste and to determine the potential environmental risks associated with their presence is presented. In terms of the works undertaken, we propose the following:

a selection of test times and places, and a selection of sampling locations;

- laboratory testing of the samples, processing of the test results, and conclusions from the analytical tests; and
- a decision analysis and a selection of the system of treatments and removal of chlorides from the environment according to the following scheme: development of treatment options taking into account environmental quality studies with costs, proposal of conditions and limitations to the decision analysis, and identification of the most beneficial scenario taking into account environmental and economic factors.

The necessary condition for finding the solution is a set of well-designed criteria that can be used for the evaluation of different options. The criteria taken into account should represent diverse goals that sometimes are even contradictory, e.g., a solution that is the cheapest and, at the same time, the most reliable. Thus, the options analyzed should be defined in detail, and the final selection is always a compromise based on the relative weights assigned to individual criteria. For the multi-criteria analysis, the compromise programming method was used, using the concept of organizing individual variants of technology modernization according to their distance from an established ideal point $X'(x_1', x_2', \ldots, x_m')$, all x_m' coordinates of which are equal to the maximum value of the adopted normalization scale. The utility of s_n strategy with regard to all criteria can be expressed as follows:

$$U(s_n) = \sum_{m=1}^{M} w_m \cdot (r \prime_{nm} - x *_m); m = 1, \dots, M$$
(1)

where

 $U(s_n)$ — s_n strategy utility function;

n—number of strategies;

m—number of criteria;

 W_m —the weight of each criterion, assumed by the decision-maker;

 r'_{nm} —standardized evaluation criterion; and

 x^*_m —*m*th nadir coordinate, which is the most unfavorable strategy.

The search for the most favorable strategy is carried out according to the following rule:

$$s_j \Leftrightarrow U(s_j) = \max U(s_n); n = 1, \dots, N$$
 (2)

where

 s_i —the most advantageous technological variant sought.

The applied method leads to a complete ordering of the elements of the decision area and finding the most environmentally beneficial solution.

4. Description and Results of Analytical Research

The research was conducted in a medium-sized city with a population of about 55,000 inhabitants. The area from which street cleaning waste was removed is about 140 km², while the area of the sidewalks is about 450 thousand m². The amount of sweepings collected annually ranges from 300 to 1200 tons per year, depending on the severity of winter in a given year. The ratio in which sand is mixed with NaCl during winter is 50:50; at temperatures below 20 °C, CaCl₂ is also used at a ratio of 50:50 with sand. Sidewalks are only gritted with sand, without salt. After collection, this waste is deposited in a landfill for non-inert and hazardous waste. The fee for depositing this waste is EUR 65 per ton.

Samples for the research were taken during two periods of increased street and sidewalk cleaning, that is, the end of summer—August/September—and the end of winter—March. Sampling for laboratory tests (solid waste and street washing wastewater samples) were taken directly from the waste container of the street and sidewalk cleaning truck according to the standards [47,48].

The maximum amount of street cleaning waste collected was 270 kg/km, while the minimum was 200 kg/km. The content of organic parts was 9% and the content of mineral parts was 91%, which are shown in Figure 1.

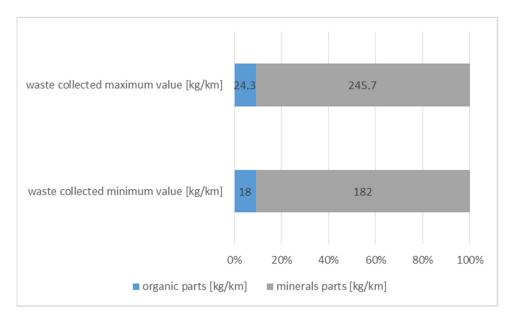


Figure 1. Maximum and minimum amounts of street cleaning waste collected, divided into organic and mineral components.

The maximum collected suspended solids from street cleaning was 26 mg/dm^3 , while the minimum was 12 mg/dm^3 . The organic content of the suspended solids was 17% and the mineral content was 83%, which are shown in Figure 2.

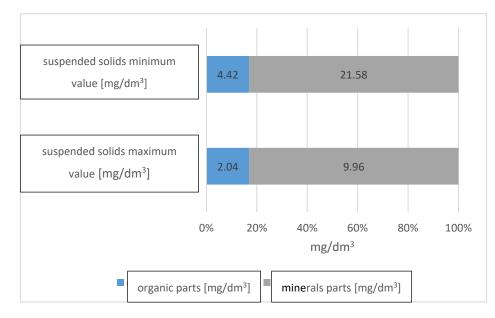


Figure 2. Maximum and minimum amounts of collected suspended solids, divided into organic and mineral components.

Due to the possibility of salt accumulation in different areas of roads, we proposed to take samples not only from streets but also from wastewater and gullies. The samples labeled Street 1 and Sidewalk are solid samples. Samples for the research were taken from this waste by dissolving about 200 g of waste in distilled water and then filtering it, and a representative sample was obtained for testing. On the other hand, samples from Street 2 from around the gullies and samples from Street 3 (streets washing) were taken in semi-liquid form and filtered, and a representative sample was obtained for testing. For each sampling location—Street 1, Street 2, Street 3, and Sidewalk—30 representative samples were obtained and analyzed for chloride content. The chloride contents of wastewater and

street sweepings were determined using the standard: PN-ISO 9297:1994 [49]. The results for the chloride content in 30 samples for each site are presented in Table 1 and Figure 3.

Site	Chloride Content in Street Cleaning Wastewater (mg/dm ³) after Summer		Chloride Content in Street Cleaning Wastewater (mg/dm ³) after Winter		
	Minimum Value	Maximum Value	Minimum Value	Maximum Value	
Street 1	29.3	41.4	321.6	399.8	
Street 2 (gullies)	45.6	71.9	1201.4	1732.8	
Street 3 (washing)	38.3	49.3	436.3	468.5	
Sidewalk	25.8	46.2	45.9	59.2	

Table 1. Chloride content in individual street and sidewalk cleaning samples after summer and winter.

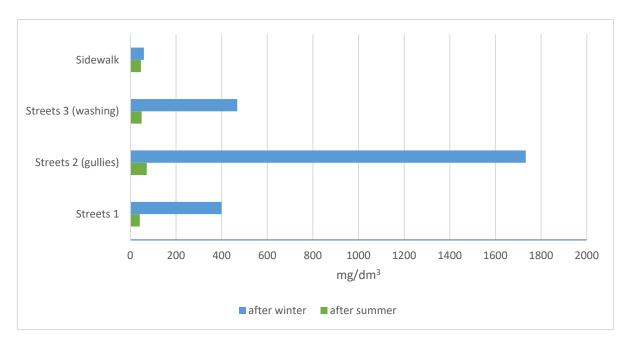


Figure 3. Comparison of chloride content (mg/dm³) on select streets in cleaning sweepings collected after summer and winter (average values).

The study showed significant differences in the amount of chloride in the "after winter" and "after summer" periods. This is understandable given the nature of the periods in which the study was conducted. In the samples collected for testing in the "after summer" period, the highest average chloride concentration of about 60 mg/dm³ was obtained in the Street 2 samples collected from the vicinity of sewer gullies. This was followed by an average concentration of about 44 mg/dm³ obtained in the Street 3 samples collected from street washing. Similar average concentrations were obtained in the Street 1 samples, approximately 35 mg/dm³, and in the Sidewalk samples, approximately 36 mg/dm³.

During the post-winter season, the average chloride concentrations peaked at approximately 1468 mg/dm³ in the Street 2 samples collected from around sewer gullies. In the Street 3 samples (street washing), the average chloride concentration was approximately 422 mg/dm³. In the Street 1 samples, the average chloride concentration was approximately 362 mg/dm³. The lowest chloride concentration from this period was obtained in the Sidewalk samples, about 53 mg/dm³ on average.

From the results obtained in these two seasons, a correlation in the concentration levels is observed at the respective sampling sites. The highest chloride concentrations are found in samples collected near gullies and the lowest chloride concentrations are found in samples collected from sidewalks.

The low chloride concentrations on the sidewalks are due to a ban on salt gritting the sidewalks. The high concentration of chlorides at sewer gullies is due to runoff into the sewer system and the accumulation of street runoff along with sweepings near the gullies. This high average concentration of chlorides present in street cleaning residues is due to the long, snowy, and cold winter, during which roads were abundantly gritted with sand and salt.

5. Results of Decision Analysis Using Multi-Criteria Analysis

The decision problem was formulated when the evaluation criteria were established and their values were expressed in the form of a finite set of numbers (measurable values), which are the result of evaluating the different variants of the proposed chloride removal system from an urbanized area, against the selected criteria. The presented strategies described by measurable criteria constitute a decision matrix (Table 2). The values of emissions to the environment as a result of the maintenance process in the study area are presented in the columns of Table 2. Among the studied strategies, the following were proposed:

Table 2. Decision matrix for evaluating the adopted scenarios for the system of chloride removal from the environment.

Criteria	Unit	Sweeping	Sweeping + Washing 1 Day	Sweeping + Washing 2 Days	Sweeping + Washing 5 Days
		Scen1	Scen2	Scen3	Scen4
waste amount	kg/km	200	200	250	270
amount of wastewater from street cleaning	l/km	0	25	50	75
reduction in suspended solids on subsequent cleaning days		0	30	45	67
costs	euro/km	3	5	7.5	10
chloride content reduction		0	56	78	90

Scen1—proposing street cleaning only by sweeping followed by 1 week off;

Scen2—proposing street cleaning by sweeping and washing on 1 day followed by 1 week off;

Scen3—proposing street cleaning by sweeping and washing on the following 2 days, followed by 1 week off; and

Scen4—proposing street cleaning by sweeping and washing on the following 5 days, followed by 1 week off.

Among the criteria for evaluating the presented scenarios, the following were suggested:

- 1. Amount of waste collected cumulatively in consecutive days of cleaning measured in kg/technological km;
- 2. Amount of wastewater from street cleaning, cumulatively over successive days of street cleaning, measured in l/technological km;
- 3. Reduction in suspended solids calculated as the result of the difference between the first (on the first day) and the last street washing (on the last day);
- 4. Costs of each consecutive street cleaning activity, including equipment maintenance costs, water and fuel consumption, employee costs, and environmental emissions fees, that were estimated on the basis of actual measurements; and
- 5. Reduction in chloride content calculated as the difference in chloride content between the first and last days of cleaning and washing.

The matrix defined in this way became the formulated decision problem to be solved, in which the compromise programming method expressed by formulas (1) and (2) was used. The results and final ordering of the individual maintenance strategies, with a particular emphasis on chloride removal, are presented in Table 3, ranking them from most to least favorable. The ranking depends additionally on the adopted weights of each group of criteria or individual criteria. In Table 3, the first column presents the weights of the criteria proposed by the authors of this research. In most cases, these weights were given to individual criteria described in Table 3. Thus, in the first row of Table 3, all criteria were given a weight of 1, while in the second row, the first criterion was given a weight of 2, while the remaining criteria were given weights of 1. In the last two rows of Table 3, only the criterion assessing the costs of individual solutions received a lower weight than the remaining ones.

Table 3. Multi-criteria analysis results ranking maintenance and chloride removal scenarios.

	Ranking of Scenarios					
Validity of the Criteria	α = 1	$\alpha = 2$	$\alpha = \infty$			
1:1:1:1:1	Scen2→Scen3→Scen4→Scen1	Scen2→Scen3→Scen4→Scen1	Scen2⇔Scen3→Scen1⇔Scen4			
2:1:1:1:1	Scen3→Scen2→Scen4→Scen1	Scen2→Scen3→Scen4→Scen1	Scen2⇔Scen3→Scen1⇔Scen4			
10:1:1:1:1	Scen4→Scen3→Scen2→Scen1	Scen3→Scen4→Scen2→Scen1	Scen2⇔Scen3→Scen1⇔Scen4			
1:2:1:1:1	Scen2 \rightarrow Scen1 \rightarrow Scen3 \rightarrow Scen4	Scen2→Scen1→Scen3→Scen4	Scen2⇔Scen3→Scen1			
1:10:1:1:1	Scen1→Scen2→Scen3→Scen4	Scen1→Scen2→Scen3→Scen4	Scen2⇔Scen3→Scen1			
1:1:2:1:1	Scen4→Scen3→Scen2→Scen1	Scen3→Scen2→Scen4→Scen1	Scen2⇔Scen3→Scen4			
1:1:10:1:1	Scen4→Scen3→Scen2→Scen1	Scen4→Scen3→Scen2→Scen1	Scen2⇔Scen3→Scen4			
1:1:1:2:1	Scen2→Scen1→Scen3→Scen4	Scen2→Scen1→Scen3→Scen4	Scen2⇔Scen3→Scen1			
1:1:1:10:1	Scen1→Scen2→Scen3→Scen4	Scen1→Scen2→Scen3→Scen4	Scen2⇔Scen3→Scen1			
1:1:1:1:2	Scen3→Scen4→Scen2→Scen1	Scen3→Scen2→Scen4→Scen1	Scen2⇔Scen3→Scen4			
1:1:1:10	Scen4 \rightarrow Scen3 \rightarrow Scen2 \rightarrow Scen1	Scen4→Scen3→Scen2→Scen1	Scen2⇔Scen3→Scen4			
2:2:2:1:2	Scen4 \rightarrow Scen3 \rightarrow Scen2 \rightarrow Scen1	Scen2 \rightarrow Scen3 \rightarrow Scen4 \rightarrow Scen1	Scen2⇔Scen3			
10:10:10:1:10	Scen4→Scen3→Scen2→Scen1	Scen3→Scen2→Scen4→Scen1	Scen2⇔Scen3			

Summarizing the results of the analysis, the following should be noted:

- It is possible to select a cleaning scenario for a selected area using a decision analysis, proposing environmental and economic criteria for evaluation.
- According to the results of the calculations presented in Table 3, it can be seen that the most frequently selected scenario is Scen2 with sweeping and one-day street washing.
- Scen4, sweeping and washing the street in a 5-day system, is selected as the most advantageous eight times (including two times while the weight of the cost criterion was reduced in relation to environmental criteria), which allows us to conclude that costs should be taken into account and calculated in the selection and analysis of cleaning strategies each time.
- Scen1 (sweeping only) and Scen4 (where the cleaning and washing process is the longest 5-day process) are selected as the least favorable in a significant number of cases; therefore, it can be said that, by balancing the economic and ecological effects, a scenario that allows for an observance of the principles of sustainable development is selected.
- This method gives the possibility of additional weighting of the criteria by using the α exponent in formula (2). This exponent allows for additional weighting of each deviation from the ideal point in proportion to their value. The larger the value of α is, the greater the importance of large deviations of the strategy from the ideal point. For $\alpha = \infty$, scenario 2 is always selected as the most favorable.

6. Conclusions

- 1. The results of this research carried out in a medium city show how much chloride is present in sweepings. The diversification of sampling locations allowed us to determine where pollutants accumulate. These differences are very significant and amount to almost 1050 mg/dm³ in the period after winter between the place of sampling near the sewage gully and the roadway. Such a high concentration of chlorides in the sweepings deposited in the landfill in large quantities can cause an increase in the salinity of the landfill leachate, which in turn affects the prolonged decomposition of matter, the formation of biogas, and the possibility of salinization of groundwater and impede biological processes in sewage-treatment plants.
- 2. The selection of a cleaning strategy with a particular emphasis on chloride reduction in this region is a difficult decision task that must take into account various, often conflicting goals and objectives, and socioeconomic interests. The measuring criteria defined allowed us to establish a quantitative and objectified evaluation of the performance of such a system. The proposed methodology provides the possibility of a quantitative; multifaceted; and at the same time, objectified evaluation of scenario solutions, replacing intuitive evaluations or those requiring expert opinions used so far. In the proposed example, Scen2, which includes sweeping and one-time street cleaning in a 1-day system, was selected as the most beneficial.
- 3. The proposed methodology allows us to evaluate the system on an ongoing basis in accordance with the requirements of environmental management even if the objective or conditions in the region change.

Author Contributions: Conceptualization, A.G.-C., A.G., J.K., K.G. (Krzysztof Gaska), P.K., D.C., K.G. (Katarzyna Graz) and J.C.; methodology, A.G.-C., A.G., J.K., K.G. (Krzysztof Gaska), P.K., D.C., K.G. (Katarzyna Graz) and J.C.; software, A.G.-C. and A.G., validation, A.G.-C., A.G., K.G. (Krzysztof Gaska) and J.C.; formal analysis, A.G.-C., A.G., J.K. and K.G. (Katarzyna Graz); investigation, A.G.-C., A.G., J.K., K.G. (Krzysztof Gaska), P.K., D.C., K.G. (Katarzyna Graz); investigation, A.G.-C., A.G., J.K., K.G. (Krzysztof Gaska), P.K., D.C., K.G. (Katarzyna Graz) and J.C.; resources, A.G.-C., A.G., P.K., D.C., K.G. (Katarzyna Graz) and J.C.; resources, A.G.-C., A.G., P.K., D.C., K.G. (Katarzyna Graz) and J.C; writing—original draft preparation, A.G.-C. and A.G.; writing—review and editing, A.G.-C. and A.G.; visualization, A.G.-C. and A.G.; supervision, A.G.-C. and A.G.; project administration, A.G.-C. and A.G.; funding acquisition, A.G.-C. and A.G. All authors have read and agreed to the published version of the manuscript.

Funding: This work was supported by The National Centre for Research and Development grant no: POIR.01.02.00-00-0265/17-00 "Application of low-dimensional structures for broadening the absorption spectrum and enhancing the efficiency of silicon cells in IBC or BIFACIAL architecture" MI System S.A., 36-062 Zaczernie 190 G.

Institutional Review Board Statement: Not applicable.

Informed Consent Statement: Not applicable.

Data Availability Statement: https://repozytorium.kul.pl/handle/20.500.12153/25, accessed on 27 February 2022.

Conflicts of Interest: The authors declare no conflict of interest.

References

- COMMISSION DECISION of 18 December 2014 Amending Decision 2000532EC on the List of Waste Pursuant to Directive 200898EC of the European Parliament and of the Council.Pdf. Available online: https://eur-lex.europa.eu/legal-content/EN/ TXT/?uri=CELEX:32014D0955 (accessed on 27 February 2022).
- Alwaeli, M. End-of-Life Vehicles Recovery and Recycling and the Route to Comply with EU Directive Targets. *Environ. Prot. Eng.* 2016, 42, 191–202. [CrossRef]
- 3. Generowicz, A.; Wassilkowska, A.; Kryłów, M. Qualitative composition of waste from street cleaning on the example of research carried out in Krakow. *Przemysl. Chem.* 2020, *99*, 1312–1314. [CrossRef]
- 4. Gronba-Chyła, A.; Generowicz, A.; Kramek, A. Using Selected Types of Waste to Produce New Light Ceramic Material. *Pol. J. Environ. Stud.* **2021**, *30*, 2073–2083. [CrossRef]

- 5. Gronba-Chyła, A.; Generowicz, A. Municipal waste fraction below 10 mm and possibility of its use in ceramic building materials. *Przem. Chem.* **2020**, *99*, 1318–1321. [CrossRef]
- 6. Norman, M.; Johansson, C. Studies of Some Measures to Reduce Road Dust Emissions from Paved Roads in Scandinavia. *Atmos. Environ.* **2006**, *40*, 6154–6164. [CrossRef]
- 7. AIRUSE. AIRUSE LIFE 11 ENV/ES/584 the Scientific Basis of Street Cleaning Activities as Road Dust Mitigation Measure; AIRUSE: Leiden, The Netherlands, 2013.
- Vaze, J.; Chiew, F. Experimental Study of Pollutant Accumulation on an Urban Road Surface. Urban Water 2002, 4, 379–389. [CrossRef]
- 9. Aldrin, M.; Hobæk Haff, I.; Rosland, P. The Effect of Salting with Magnesium Chloride on the Concentration of Particular Matter in a Road Tunnel. *Atmos. Environ.* **2008**, *42*, 1762–1776. [CrossRef]
- Chang, Y.-M.; Chou, C.-M.; Su, K.-T.; Tseng, C.-H. Effectiveness of Street Sweeping and Washing for Controlling Ambient TSP. Atmos. Environ. 2005, 39, 1891–1902. [CrossRef]
- 11. Amato, F.; Querol, X.; Alastuey, A.; Pandolfi, M.; Moreno, T.; Gracia, J.; Rodriguez, P. Evaluating Urban PM10 Pollution Benefit Induced by Street Cleaning Activities. *Atmos. Environ.* **2009**, *43*, 4472–4480. [CrossRef]
- 12. Amato, F.; Querol, X.; Johansson, C.; Nagl, C.; Alastuey, A. A Review on the Effectiveness of Street Sweeping, Washing and Dust Suppressants as Urban PM Control Methods. *Sci. Total Environ.* **2010**, *408*, 3070–3084. [CrossRef]
- Acosta, J.A.; Gabarrón, M.; Faz, A.; Martínez-Martínez, S.; Zornoza, R.; Arocena, J.M. Influence of Population Density on the Concentration and Speciation of Metals in the Soil and Street Dust from Urban Areas. *Chemosphere* 2015, 134, 328–337. [CrossRef] [PubMed]
- 14. Sobiecka, E. Thermal and Physicochemical Technologies Used in Hospital Incineration Fly Ash Utilization before Landfill in Poland. *J. Chem. Technol. Biotechnol.* **2016**, *91*, 2457–2461. [CrossRef]
- 15. Fergusson, J.E.; Ryan, D.E. The Elemental Composition of Street Dust from Large and Small Urban Areas Related to City Type, Source and Particle Size. *Sci. Total Environ.* **1984**, *34*, 101–116. [CrossRef]
- 16. Qiao, X.-X.; Dong, Y.; Lei, Y.-S.; Zhou, L.-X.; Liu, F.-W. Effect of Chloride Ions on Biological Oxidation of Pyrite and the Biomineralization Behavior in Wastewater System. *Chin. J. Ecol.* **2018**, *37*, 1685–1692. [CrossRef]
- 17. Gluba, T.; Olejnik, T.R.; Obraniak, A. Technology for producing washing agent in continuous process. *Przemysl. Chem.* **2015**, *94*, 1370–1374. [CrossRef]
- Zhou, Y.; Huang, M.; Deng, Q.; Cai, T. Combination and Performance of Forward Osmosis and Membrane Distillation (FO-MD) for Treatment of High Salinity Landfill Leachate. *Desalination* 2017, 420, 99–105. [CrossRef]
- 19. Ciuła, J. Modelling the migration of anthropogenic pollution from active municipal landfill in groundwaters. *Archit. Civ. Eng. Environ.* **2021**, *14*, 81–90. [CrossRef]
- 20. Generalna Dyrekcja Dróg Krajowych i Autostrad—Generalna Dyrekcja Dróg Krajowych i Autostrad—Portal Gov.pl. Available online: https://www.gov.pl/web/gddkia (accessed on 19 March 2022).
- 21. Ordinance of the Minister of Environment of 27 October 2005 on the Types and Conditions of Using Means That Can Be Used on Public Roads, Streets and Squares. *J. Laws* **2005**, *230*, 1960.
- Findlay, S.E.G.; Kelly, V.R. Emerging Indirect and Long-Term Road Salt Effects on Ecosystems. Ann. N. Y. Acad. Sci. 2011, 1223, 58–68. [CrossRef]
- 23. Mazur, N. Effects of Road Deicing Salt on the Natural Environment. Eng. Environ. Prot. 2015, 18, 449–458. (In Polish)
- 24. Bäckström, M.; Karlsson, S.; Bäckman, L.; Folkeson, L.; Lind, B. Mobilisation of Heavy Metals by Deicing Salts in a Roadside Environment. *Water Res.* 2004, *38*, 720–732. [CrossRef] [PubMed]
- 25. Regulation of the Minister of Maritime Affairs and Inland Navigation of 11 October 2019 on the Criteria and Method of Assessing the Status of Groundwater Bod(Dz.U.2019.2148). Available online: https://isap.sejm.gov.pl/isap.nsf/DocDetails.xsp?id=WDU2 0190000868 (accessed on 27 February 2022).
- 26. Regulation of the Minister of Environment of 21 July 2016 on the Method of Classification of the State of Surface Water Bodies and Environmental Quality Standards for Priority Substances (Journal of Laws 2016, 1187). Available online: https: //isap.sejm.gov.pl/isap.nsf/DocDetails.xsp?id=WDU20160001187 (accessed on 27 February 2022).
- 27. Safdar, H.; Amin, A.; Shafiq, Y.; Ali, A.; Yasin, R.; Sarwar, M.I. A Review: Impact of Salinity on Plant Growth. *Nat. Sci.* 2019, 1, 34–40. [CrossRef]
- 28. Kuosa, H.; Ferreira, R.M.; Holt, E.; Leivo, M.; Vesikari, E. Effect of Coupled Deterioration by Freeze–Thaw, Carbonation and Chlorides on Concrete Service Life. *Cem. Concr. Compos.* **2014**, *47*, 32–40. [CrossRef]
- 29. Czajka, A. Control of the State of the Soil Environment in the Vicinity of Communication Infrastructure. *Eliksir* 2017, 2, 8–12. (In Polish)
- Sławiński, J.; Gołąbek, E.; Senderak, G. Influence of transport pollution on soil and cultivated vegetation of the wayside. *Inż. Ekol.* 2014, 40, 137–144. [CrossRef]
- 31. Casey, R.; Lev, S.; Snodgrass, J. Stormwater Ponds as a Source of Long-Term Surface and Ground Water Salinisation. *Urban Water J.* **2013**, *10*, 145–153. [CrossRef]
- Satterstrom, F.; Kiker, G.; Batchelor, C.; Bridges, T.; Ferguson, E.; Linkov, I.; Satterstrom, F.K.; Kiker, G.; Batchelor, C.; Bridges, T.; et al. From Comparative Risk Assessment to Multi-Criteria Decision Analysis and Adaptive Management: Recent Developments and Applications. *Environ. Int.* 2007, 32, 1072–1093. [CrossRef]

- Wilson, E.J.; McDougall, F.R.; Willmore, J. Euro-Trash. Searching Europe for a More Sustainable Approach to Waste Management. *Resour. Conserv. Recycl.* 2001, 31, 327–346. [CrossRef]
- Morrissey, A.J.; Browne, J. Waste Management Models and Their Application to Sustainable Waste Management. Waste Manag. 2004, 24, 297–308. [CrossRef]
- Li, Y.P.; Huang, G.H. An Inexact Two-Stage Mixed Integer Linear Programming Method for Solid Waste Management in the City of Regina. J. Environ. Manag. 2006, 81, 188–209. [CrossRef]
- Aragonés-Beltrán, P.; Mendoza-Roca, J.; Bes-Piá, A.; García-Melón, M.; Parra-Ruiz, E. Application of Multicriteria Decision Analysis to Jar-Test Results for Chemicals Selection in the Physical-Chemical Treatment of Textile Wastewater. *J. Hazard. Mater.* 2009, 164, 288–295. [CrossRef] [PubMed]
- Garfí, M.; Tondelli, S.; Bonoli, A. Multi-Criteria Decision Analysis for Waste Management in Saharawi Refugee Camps. Waste Manag. 2009, 29, 2729–2739. [CrossRef] [PubMed]
- Shmelev, S.; Powell, J. Ecological–Economic Modelling for Strategic Regional Waste Management Systems. Ecol. Econ. 2006, 59, 115–130. [CrossRef]
- Vego, G.; Kučar-Dragičević, S.; Koprivanac, N. Application of Multi-Criteria Decision-Making on Strategic Municipal Solid Waste Management in Dalmatia, Croatia. Waste Manag. 2008, 28, 2192–2201. [CrossRef]
- 40. Cossu, R. Waste Management, Energy Production, Healthcare: Amazing Similarities. Waste Manag. 2011, 31, 1671–1672. [CrossRef]
- 41. Generowicz, A.; Kowalski, Z.; Kulczycka, J.; Makara, A. Multi-Criteria Analysis for Optimization of Sodium Chromate Production from Chromic Waste. *Soil Air Water* **2011**, *39*, 688–696. [CrossRef]
- 42. Generowicz, A.; Gaska, K.; Hajduga, G. Multi-Criteria Analysis of the Waste Management System in a Metropolitan Area. In Proceedings of the 10th Conference on Interdisciplinary Problems in Environmental Protection and Engineering EKO-DOK 2018, Polanica-Zdroj, Poland, 16–18 April 2018; Volume 44, p. 43. [CrossRef]
- 43. Generowicz, A.; Kulczycka, J.; Kowalski, Z.; Banach, M. Assessment of Waste Management Technology Using BATNEEC Options, Technology Quality Method and Multi-Criteria Analysis. *J. Environ. Manag.* **2011**, *92*, 1314–1320. [CrossRef]
- 44. Gaska, K.; Generowicz, A. SMART Computational Solutions for the Optimization of Selected Technology Processes as an Innovation and Progress in Improving Energy Efficiency of Smart Cities—A Case Study. *Energies* **2020**, *13*, 3338. [CrossRef]
- 45. Ciuła, J.; Kozik, V.; Generowicz, A.; Gaska, K.; Bak, A.; Paździor, M.; Barbusiński, K. Emission and Neutralization of Methane from a Municipal Landfill-Parametric Analysis. *Energies* **2020**, *13*, 6254. [CrossRef]
- 46. Qureshi, M.E.; Harrison, S.R.; Wegener, M.K. Validation of Multicriteria Analysis Models. *Agric. Syst.* **1999**, *62*, 105–116. [CrossRef]
- Polish Standard PN-93/Z-15008/01; Municipal Solid Waste. Testing of Fuel Properties. General Provisions. Polish Committee for Standardization: Plock, Poland, 1993.
- 48. *Polish Standard PN-93/C-87071;* Final (Laboratory) Sample. General Guidelines. Polish Committee for Standardization: Płock, Poland, 1993.
- Polish Standard PN-ISO 9297:1994; Water Quality—Determination of chlorides—Method of Titration with Silver Nitrate in the Presence of chromate As Indicator (Mohr Method). Polish Committee for Standardization: Plock, Poland, 1994.